



Effect of Foliar application of CropBioLife on Watermelon crop at Village – Wadanage, Taluka - Karveer, District – Kolhapur

Latitude 16.717817 and Longitude 74.216996

Farmer Name : Pankaj Balaso Miraje

Village : Wadanage District : Kolhapur

Contact No: 9689341800

Date of transplantation: 9th February 2023

First Application: 23th February 2023

Second Application: 25th March 2023 First observation: 9th March 2023

Second Observation: 4th April 2023

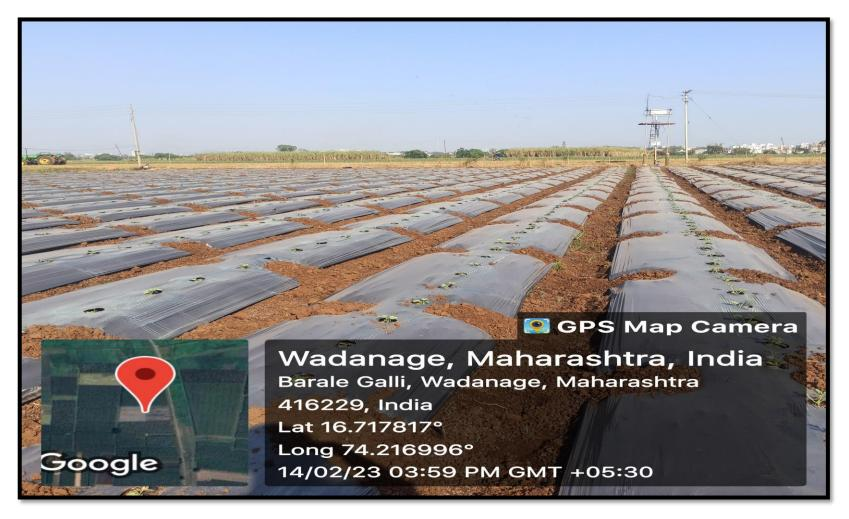
Third observation: 15th April 2023

Recommendation: Two application 28-30 days intervals of CBL dose (1-2 ml)/L or 100 ml per acre





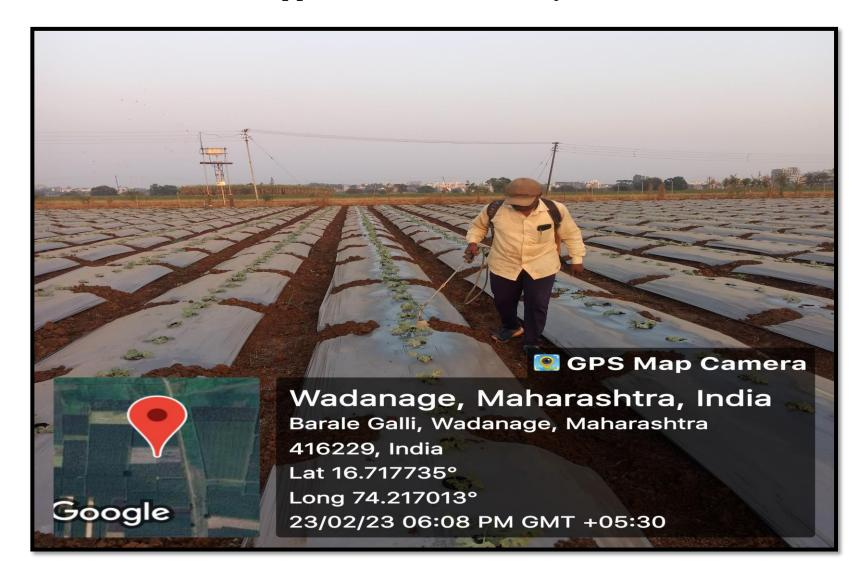
Date of transplantation: 9th February 2023 Plot visit: 14th February 2023







First Application – 23th February 2023

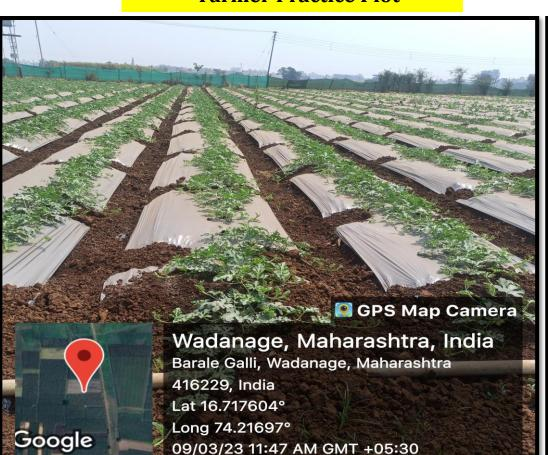




1st Observation 9th March 2023 30 days after transplantation 15 days after 1st application



Farmer Practice Plot



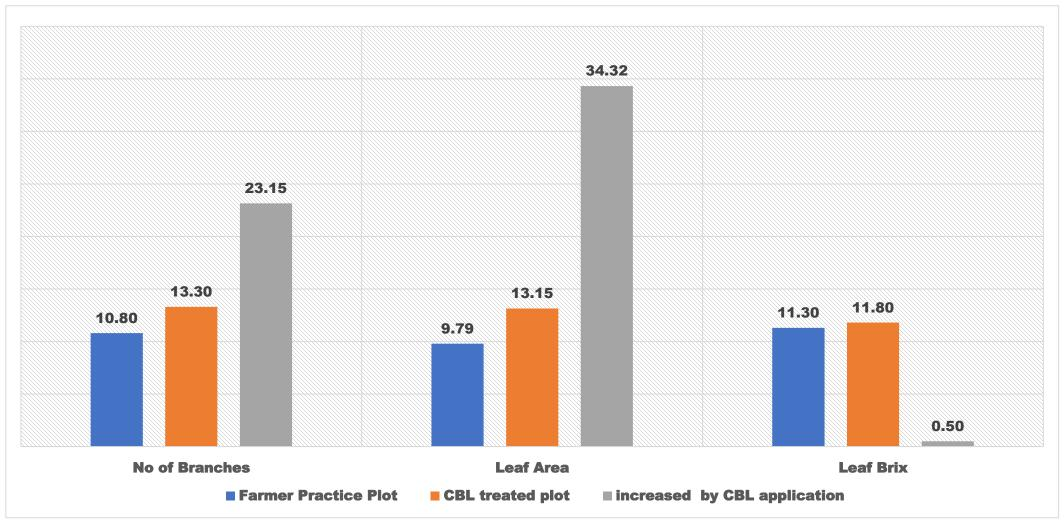
CBL Treated Plot







Effect of Foliar application CropBioLife on watermelon crop observation recorded at 30 (DAT) days after transplantation and 15 days after 1st application







Foliar application CropBioLife on watermelon crop observation recorded at 30 (DAT) days after transplantation and 15 days after 1st application

Parameter	Farmer Practice Plot	CBL treated plot	Increased by CBL application
No of Branches	10.80	13.30	23.15
Leaf Brix	11.30	11.80	0.50
Leaf Area	9.79	13.15	34.32



Second Application 25th March 2023 45 days after transplantation 30 days after 1st application









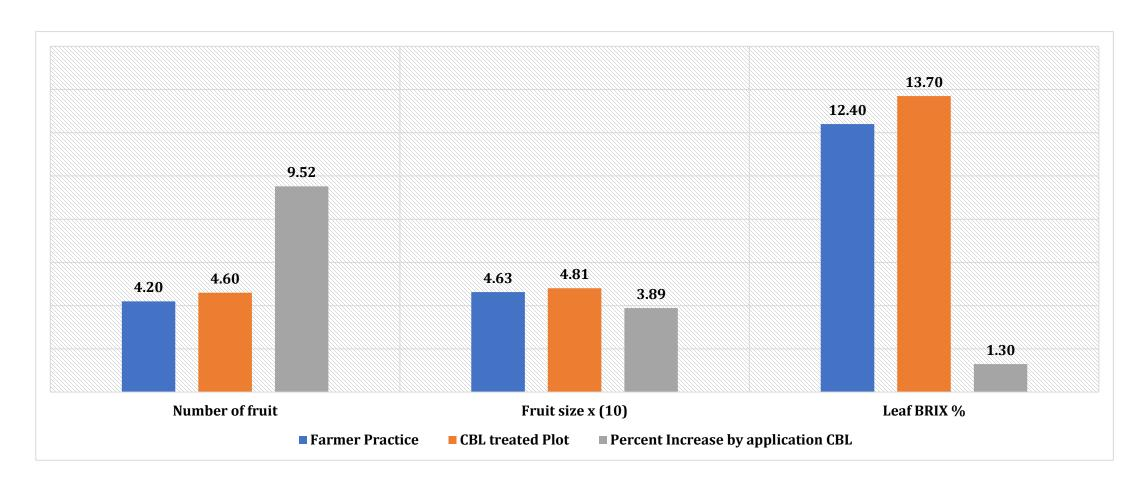
Second observation - 4th April 2023 55 days after transplantation and 40 days after 1st application 10 days after 2nd application

Parameter	Farmer Practice Plot	CBL treated Plot	Percent Increase by application CBL
Average Fruit diameter (cm)	46.3	48.1	3.89
Number of fruit per plant	4.2	4.6	9.52
Leaf BRIX (%)	12.4	13.7	1.30





Effect of one application of CBL on watermelon crop observation recorded at 55 days after transplantation







Farmer practice Plot

CBL treated Plot





Farmer Testimonial video







Third Observation 15th April 2023



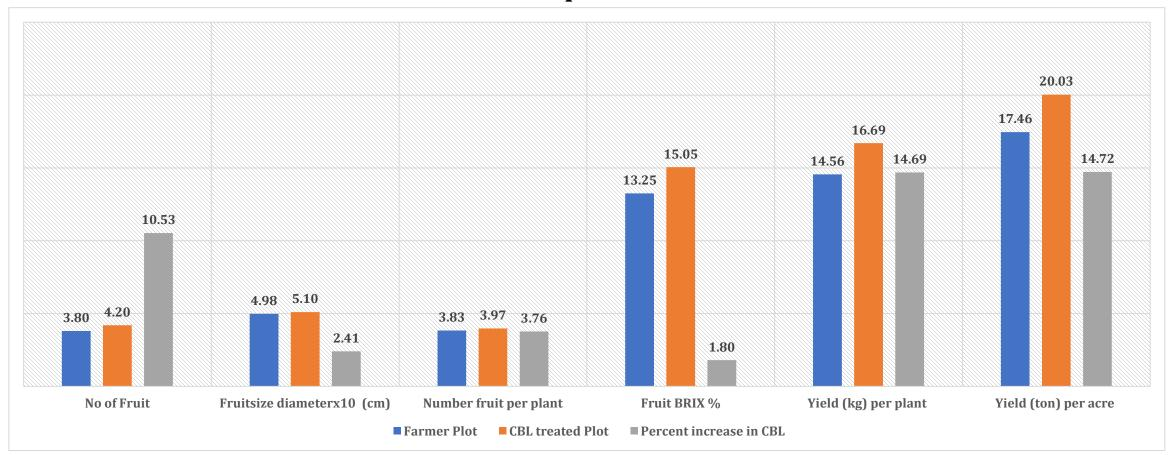
Foliar application CropBioLife on watermelon crop 70 Days after transplantations and 55 days after 1st application 20 days after 2nd application

Treatment	Farmer Plot	CBL treated Plot	Percent increase in CBL
No of Fruit	3.80	4.20	10.53
Fruit Size diameter (10X) cm	4.98	5.10	2.41
Average of Fruit (n=10)	3.83	3.97	3.76
Fruit Brix % (n=10)	13.25	15.05	1.80
Yield kg per plant (n=10)	14.56	16.69	14.69
Yield ton per acre	17.46	20.03	14.72





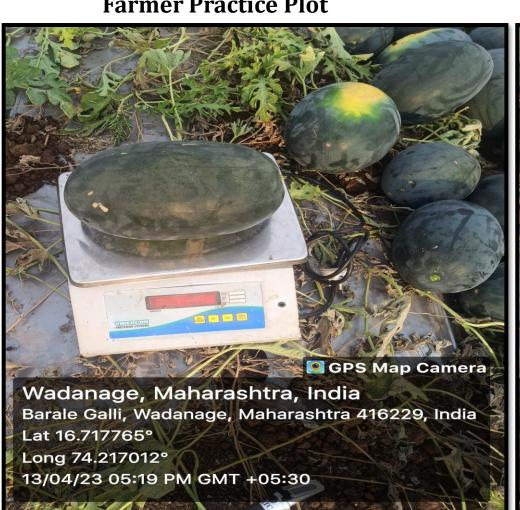
Effect of two application of CBL on watermelon crop observation recorded at 70 days after transplantation








Farmer Practice Plot



CBL Treated Plot







Farmer Practice plot



CBL Treated Plot





Farmer Testimonial video









Conclusion

Effect of foliar application of CropBioLife on watermelon showed increased

- Number of fruit set
- Fruit size and weight
- Leaf and Fruit brix
- Plant Biomass example number of branches, (Leaf area) and Yield